

# Stay ahead with information

How can we transform logistics goals into operational successes? The key is meaningful data. The intelligent tool KiSoft Analytics compiles and organizes vast banks of data into intelligent, structured streams of relevant information. This consolidation means you have easy access to the right data to make the right decisions at the right time.



### **Structure**

Logistics processes and real-time data in smart combination



## **Foresight**

Recognize business changes early on to make proactive, not reactive, decisions



## Orientation

Benchmarking and intelligent thresholds

KiSoft Analytics: the intelligent tool for strategic planning at all levels of management. From operational managers up to the C-suite, KiSoft Analytics provides vital data to every tier in your business.

If you want to do serious ecom business, you need data. KiSoft Analytics provides us all relevant data at a glance. With this smart data hub we are able to master current challenges such as Black Friday and ready for challenges in the ecom business that are yet to come.

Oliver Kraftsik, Supply Chain Director, Europe, ASOS

Cloud-based data platform	Data-driven strategic planning for business and operations	Benchmarking for systems and sectors	Clear dashboards and standard KPIs
Highest data security	Access anytime using mobile app	Software developed in-house for customized labor and operation optimization	Low investment thanks to a subscription model
Useful insights for all levels of management	Supported by a worldwide team of experts	Packages: Essential, Basic, Classic, Premium	

KiSoft Analytics


Developed for logistics.

# Analyze and visualize

The evolving competitive landscape as well as local and global supply chain changes lead to increased business demands. The solution to remaining agile during these shifts is transparency in your operational complexities. KiSoft Analytics intelligently links logistic processes with real-time data. Dashboards keep the key figures and important information at your fingertips through the mobile or desktop application.

# See the trends. Know how to act.


What are the current challenges and trends in your industry? How do you compare with your competition? Using long-term statistics, current ratings, data-driven analysis and benchmarking, KiSoft Analytics provides critical information at a glance. With those insights, you can easily adjust short-term and long-term strategies at a moment's notice. Whether you want to plan proactive maintenance, adjust workflows to maximize efficiency, or determine the best time to expand your business: KiSoft Analytics provides the vital insights to make the best-informed decisions.




# Making the right decisions together.

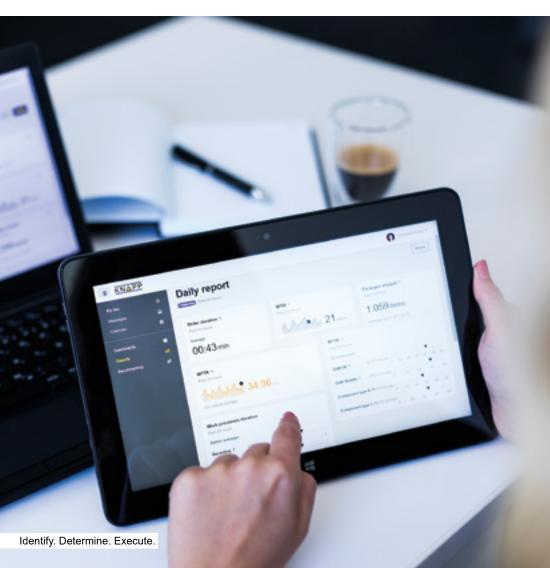
KiSoft Analytics is a crucial tool for mastering the challenges of data-driven logistics but, tools are useless without a knowledgeable operator. That is why along with the smart analytics tools you also have around-the-clock access to the KNAPP group expertise. With grounded statics, key figures and forecasts combined with expert support, you have the right tools to make the right choices at the right time.

#### A better understanding of the complex world of logistics











# Flexible and reliable

# Flexible packages

Requirements and business models vary. KiSoft Analytics is as flexible as your business.

**Essential:** The starter package

**Basic:** Learn from historical data

**Classic:** The most important information at a

glance

Premium: Tailor the package to your needs.

Highest data security



# Legal conformity

Data acquisition and storage according to European legal standards



## **Encryption**

State of the art technology in transmission and storage



**Backup and recovery** 

Latest concepts for secure data



**Comprehensive authorization management**